Queensland Country Tourism, November 2024



+3.3% \$566M

vs. last year Total visitation spend

809K +3.5%

Total visitation count vs. last year

Breweries and Wineries +23.0%

Highest spend growth category vs. last year

+			+	
-	-	-	-	
-	-	\	-	
			_	

Events

29 November +12.2%

vs. same day last year Highest spending day

\$506M +2.1%

Total monthly day spend vs. last year

\$60M +4.7%

Total monthly night spend vs. last year

Private Transport

Top category preference

65 +

Top age band

Retiree

Top lifestage

58.9%

penetration

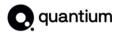
22.3%

of visitors

22.3%

of visitors





Queensland Country Tourism - Excluding Destination Residents, November 2024



	Economic
--	----------

\$83M +8.2%

Total visitation spend vs. last year

339K +4.3%

Total visitation count vs. last year

Restaurants +27.2%

Highest spend growth category vs. last year



Visito

Private Transport 56.5%

Top category preference penetration

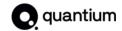
65+

Top age band of visitors

Retiree 21.9%

Top lifestage of visitors





Queensland Country Tourism - Lockyer Valley, November 2024

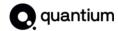


Economic	
\$43M	+2.3%
Total visitation spend	vs. last year
135K	+11.1%
Total visitation count	vs. last year
Restaurants	+68.9%
Highest spend growth category	vs. last year

Events	
15 November	+6.2%
Highest spending day	vs. same day last year
538M otal monthly day spend	+1.0% vs. last year
\$5.0M	+2.6%
otal monthly night spend	vs. last year

Visitor	
Private Transport	54.4%
Top category preference	penetration
25-34	19.6%
Top age band	of visitors
Young Family	21.1%
Top lifestage	of visitors





Quick reference definitions



Total visitation spend

CBA's market share extrapolated to be nationally, or 100% representative of electronic customer transaction dollar spend for the selected month.

Total visitation count

Nationally representative customer count based on those who have a postal code address located 10 kilometres or more from the postal code addresses within the LGA or Town. Visitors cannot reside in the same LGA or Town as the destination they have transacted within.

Highest growth category

The category with the highest percentage growth in absolute transaction dollar spend amount for the selected month.

Total monthly day spend

Total electronic customer transaction dollar spend between 6am and 6pm.

Total monthly night spend

Total electronic customer transaction dollar spend between 6pm and 6am.

vs. last year

The percentage difference compared to the same month of the previous year.

Penetration

The percentage of visitors within the selected LGA or Town population who have made an electronic transaction within the industry or brand during the past 12 months.

Brand affinity

A measure of how much more likely a group of customers (target visitors) are to transact with an industry or brand than a wider population (base customers) during the past 12 months.

Top category preference

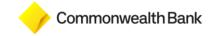
The category with the highest absolute transaction dollar spend amount for the selected month.

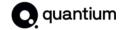
Top age band

The age band with the highest absolute transaction dollar spend amount for the selected month.

Top lifestage

The lifestage with the highest absolute transaction dollar spend amount for the selected month.





Disclaimer



This Data Insights Extract (Insights) is provided by CommBank iQ, a joint venture between Commonwealth Bank of Australia ABN 48 123 123 124 (Commonwealth Bank) and The Quantium Group Pty Limited ABN 45 102 444 253 and is based on information available at the time of publishing. The Insights are confidential and are provided to you on the condition that you will not disclose its contents to any third parties other than your directors or employees, without the prior written consent of CommBank iQ.

This obligation will not apply if the information is available to the public generally (except as a result of a breach of a confidentiality obligation) or you are required to disclose it by law. The Insights are provided subject to the terms and conditions contained in the Engagement letter and Standard Terms and Conditions.

The Insights are not investment research and nor does it purport to make any recommendations. Rather, it is for informational purposes only and is not to be relied upon for any investment purposes. CommBank iQ has taken reasonable steps to ensure that the information in the Insights are correct and any opinions or conclusions are reasonably held or made as at the time of its compilation but no warranty is made as to accuracy, reliability or completeness.

Any data provided, or referred to, in the Insights only takes into account the Bank's data and as such may not reflect all trends in the market. Insights are based on a number of assumptions and estimates that are subject to contingencies and uncertainties. The inclusion of any valuations, projections and/or forecasts should not be regarded as a representation or warranty that such valuations, projections and forecasts, or their underlying assumptions and estimates, will be met or realised. Past performance is not a reliable indicator of future performance.

To the extent permitted by law, neither Commonwealth Bank and its subsidiaries (Commonwealth Bank Group) nor The Quantium Group Pty Limited and its affiliates (Quantium) accept liability to you or any person for loss or damage arising from the use of the Insights. The contents of the Insights should not be relied upon by you or any third party in making business or other decisions. The Insights are not a substitute for professional advice.

Any opinions, conclusions or recommendations in the Insights are subject to change without notice and CommBank iQ is under no obligation to, and does not, update or keep current the information contained in the Insights.

The Insights have been prepared for informational purposes only and do not take into account the objectives, financial situation or needs of any particular person. For this reason, any person should, before acting on the information in the Insights, consider the appropriateness of the information, having regard to their objectives, financial situation and needs and, if necessary, seek appropriate professional advice.

The Insights are not directed to, or intended for distribution to or use by, any person or entity who is a citizen or resident of or located in any locality, state, country or other jurisdiction where such distribution, publication, availability or use would be contrary to law or regulation or which would subject the Commonwealth Bank Group to any registration or licensing requirement within such jurisdiction.

The Insights may contain proprietary data of Commonwealth Bank that is sourced from Commonwealth Bank's internal systems and may include, but is not limited to, customer demographic profile information, transaction information, loan and repayment information (including security information), loan application information and savings information. The Insights may also include the data from third parties which have been matched to Commonwealth Bank data. Whilst Commonwealth Bank takes reasonable steps to ensure that its proprietary data is accurate as at the time of compilation of the Insights, Commonwealth Bank makes no representation or warranty as to the completeness of the data, as it may not reflect all trends in the market. Any reliance on this information is at your own risk.

Any Commonwealth Bank customer data used or represented in the Insights are de-identified before analysis and is used and disclosed in accordance with disclosures made in the Commonwealth Bank Group's Privacy Policy Statement. By receiving a copy of the Insights, you acknowledge and agree that you will not use, manipulate or interpret the information to reidentify any individual or entity. All material presented in the Insights, unless specifically indicated otherwise, are under copyright to the Commonwealth Bank Group. None of the Insights, its content, nor any copy of it, may be altered in any way, transmitted to, copied or distributed to any other party, without the prior written permission of the Commonwealth Bank.

Commonwealth Bank maintains policies and procedures designed to minimise the risk that officers and employees are influenced by conflicts of interest and improper disclosure of confidential information.

